The Roman Catholic Diocese of Erie 2024 Wellness Rewards Instruction Guide

Get started with My Highmark.



app or visit MyHighmark.com.



Welcome to the newly enhanced My Highmark experience where you'll find all your health care needs, all in one place.

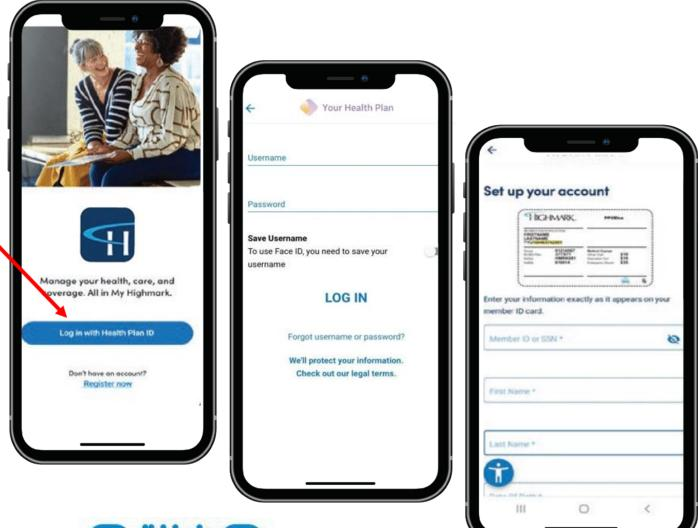
Whether on your phone or your laptop, My Highmark has everything you need to manage your benefits and reach your health and wellness goals.

My Highmark will be your wellness platform for accessing the 2024 Good For You Wellness Rewards program.

Step 1

To get started, scan the QR code below to download the **My Highmark app** or go to **myhighmark.com.** If you have previously logged into the member website, use your existing username and password to sign in.

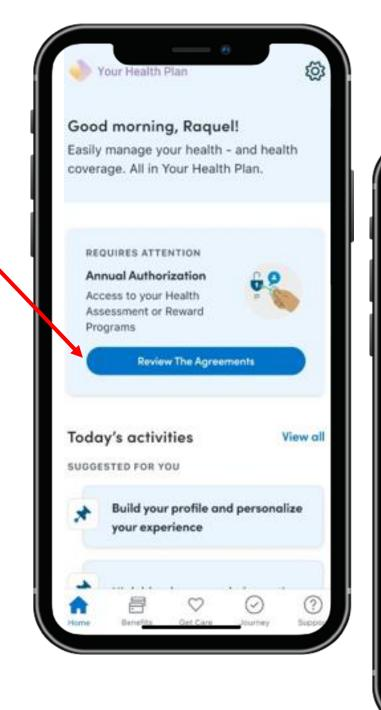
To set up your account for the first time, click "Register Now" and use your member ID card to enter your information.





Step 2

Once you're logged into My Highmark, click on "Review the Agreements" on your home screen. You must accept both of the annual authorization agreements (GINA and SDoH) to view and participate in your wellness rewards program.



stored electronically will be encrypted, and no information you provide as part of the wellness program will be used in making any employment decision. Appropriate precautions will be taken to avoid any data breach, and in the event a data breach occurs involving information you provide in connection with the wellness program, you will be notified immediately.

You may not be discriminated against in employment because of the medical information you provide as part of participating in the wellness program, nor may you be subjected to retaliation if you choose not to participate.

Authorization

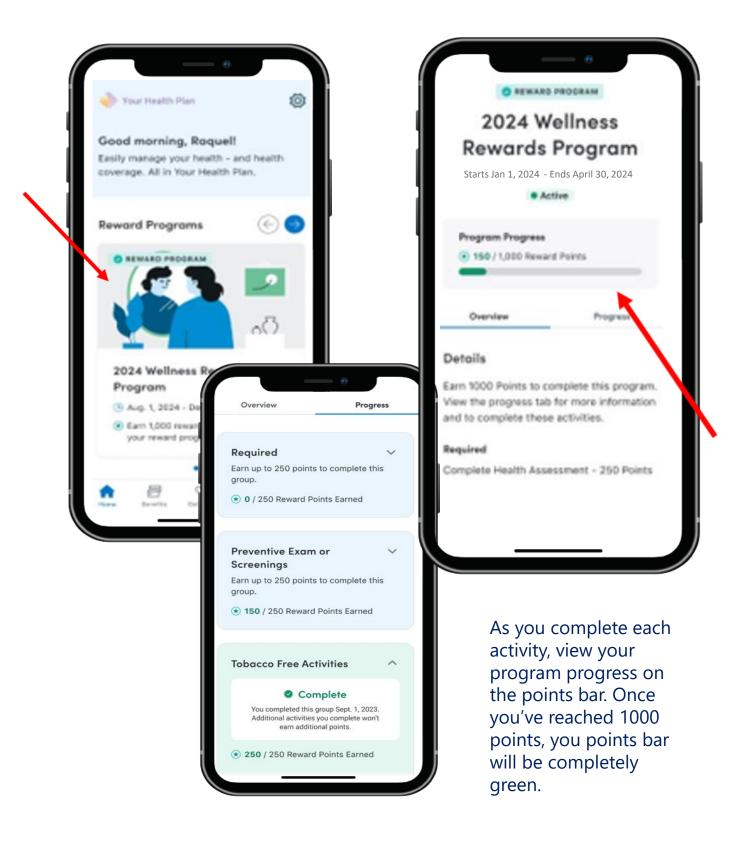
By checking this box, I affirm that I understand this information and voluntarily authorize the collection and use of my health information as described above.

1 of 2

NEXT

Step 3

Either from the **Home** tab or the **Journey** tab, click the Wellness Rewards tile to view your program and start earning activity credit. The Overview screen will list a summary of your unique program's activities. Click into each activity to understand what you need to do to complete it.

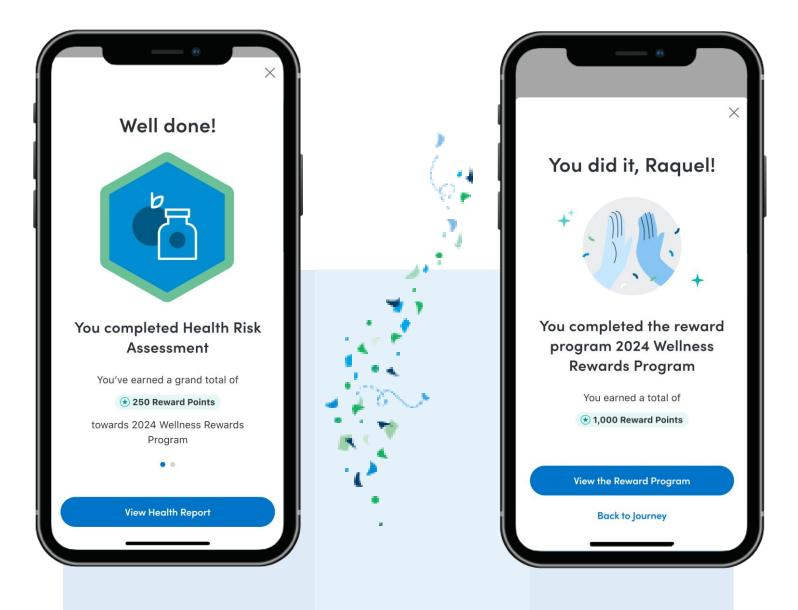


Completing Your Program

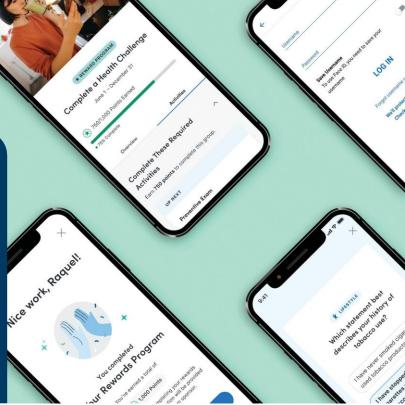
Once you have met the program requirements, the celebration screen will let you know you have completed the program.

There are also celebration screens for completing activities. The activity completion screen shows the activity completed as well as points earned.

The program completion celebration screen includes the member's name and shows that all requirements have been met. The program name and total points show on the screen as well.



Earn rewards for living healthier.



Welcome to your 2024 Good for You Wellness Program, brought to you by Roman Catholic Diocese of Erie and your health plan.

How to get started

Scan the QR code on the back of this flyer to download the **My Highmark** app from the app store on your device, or visit **MyHighmark.com**.

Log in with your current member website username and password and accept the annual authorizations. If you do not currently have an account on the member website, you'll need to create one.

After you create an account, you'll find everything you need to manage your benefits and your health. Beginning January 1, 2024, you can begin your program, track your progress, and complete many of your activities right from the app or website.

Important deadlines

Make sure you complete all of your program requirements between 1/1/2024 and 6/30/2024.

Eligibility

Current employees and medically covered spouses.

Your Reward

Eligible participants will receive a \$150 incentive about 45 days after completing the Rewards program.

Questions?

Contact Jim Tometsko at 814.824.1189 or <u>itometsko@eriercd.org</u> with questions.

2024 GOOD FOR YOU WELLNESS

How the program works

You need 1,000 points to complete the program. To earn the first 500 points, complete the following Required Activities:

Health Assessment

 $(\mathbf{+})$

 (\bigstar)

Simply complete the Health Assessment between 1/1/24 and 6/30/24 to receive credit for this activity.

Preventive exam

Earn credit for completing your regular preventive exam with your PCP. Simply certify that you completed this activity in accordance with the preventive schedule.

Then choose from these Additional Activities to earn the rest. Each activity is worth 250 points. Before scheduling any medical screenings, speak with your health care provider to ensure it's appropriate for you.

- Breast cancer screening
- **Cervical cancer screening**
- **Colorectal cancer screening**
- **Complete a challenge**
- Engage in a digital health program
- Engage with your care team

Download the app from



SHIGHMARK 🤷 🕅 Because Life.[™]

your phone's app store or visit MyHighmark.com.

Rewards are provided by your employer and not your health plan.

Rewards are subject to income taxes, may be subject to applicable wage withholdings, and may take the form of a spending account contribution. Health benefits or health benefit administration may be provided by or through Highmark Blue Cross Blue Shield, Highmark Health Insurance Company, Highmark Choice Company, First Priority Health or First Priority Life, all of which are independent licensees of the Blue Cross Blue Shield Association.

The Claims Administrator/Insurer complies with applicable Federal civil rights laws and does not discriminate on the basis of race, color, national origin, age, disability, or sex.

ATENCIÓN: Si usted habla español, servicios de asistencia lingüística, de forma gratuita, están disponibles para usted. Llame al número en la parte posterior de su tarjeta de identificación (TTY: 711).

请注意:如果您说中文,可向您提供免费语言协助服务。请拨打您的身份证背面的号码(TTY:711)。